



Journal of Engineering and Technology for Industrial Applications (JETIA)

Advantages of applying composite material to replace metal alloys in aviation

Marcelo André Santiago Barros¹, Roberto Tetsuo Fujiyama¹, Jandecy Cabral Leite²

¹Postgraduate Program in Industrial Engineering-PPGEI/Federal University of Pará (UFPA). Augusto Correa Street 01 Guamá. Belém - Pará - Brazil (*marcelo@mbxti.com.brfujiyama@ufpa.br) ²Instituto de Tecnologia e Educação Galileo da Amazônia (ITEGAM).(jandecy.cabral@itegam.org.br)

ABSTRACT

Composite materials were already used by man in the early agricultural societies and the expanding use of this material has been driven by technological needs of the military. The high fuel prices and increasingly stringent environmental laws have created a great demand for use of this technology in the civilian sector. The purpose of this article is to show the application advantages of composites in aircraft structures, particularly in reducing weight, reduce operating costs, environmental, social and economic impact. The materials and methods were document and experimental research available in a number of studies and publications, as well as comparisons with similar aircraft composite alloy material and finally the influences in the global economy, with the reduction of freight costs in air transportation and the effects on the whole production chain which is significantly improved.

Keywords: Composites, Aircraft and Metal Replacement.

Vantagens da aplicação de materiais compostos para substituir as ligas de metais na aviação

RESUMO

Os materiais Compostos já foram usados em sociedades agrícolas e expandir a utilização deste material tem sido impulsionada pelas necessidades tecnológicas das forças armadas. Os altos preços do combustível e regulamentos ambientais cada vez mais rigorosos criaram uma demanda para o uso desta tecnologia no setor civil. O objetivo deste artigo é mostrar as vantagens da aplicação de materiais compósitos em estruturas de aeronaves, particularmente na redução de peso, reduzir custos operacionais,, o impacto social e econômico ambiental. Materiais e métodos eram documento experimental de pesquisa e disponível em um número de estudos e publicações, bem como comparações com o material da liga semelhante aviões compostas e, eventualmente, influencia sobre a economia mundial, com custos de frete reduzidas no transporte aéreo e os efeitos sobre toda a cadeia de produção tem melhorado significativamente.

Palavras Chaves: Compostos, Aeronaves e Metal, Substituição.

The application advantages of composites to replace metal alloys in by [2]. aviation is treated as a collection of results of studies and applications in a vital sector of society and is the research object of Opposing to these positive results the given high cost of this paper. Because of the complexity, importance and economic integration, several studies come from this important sector, leveraging new structures in the transport area, and contributing to produce everyday applications.

The airline industry has become strategic in the growth of world economies. For [1] the increase and income distribution mainly in emerging countries added a new share in the users of the airlines. The demand of the Brazilian market grew at rates of 5.2% which is higher than the national PIB. The global air transport carries 2,400 million users per year, including 40% of international tourism, 35% of international trade generates about 32 million Jobs as mentioned

operation of airlines has been a limiting factor in the results of the civil aviation industry. The increasing fuel prices has affected significantly the sector. Fuel accounts for 40% of the costs of the companies when the world average is about 32% [3]. Environmental issues have become part of the concerns in the aeronautical industry, where the kerosene used in commercial aviation produces, due to its combustion, a series of products that can deteriorate the air quality, making it dangerous for living beings [4].

To remain competitive and operational, the activities of this sector demand a great number of innovations and technological advances, these changes are driven by the market and also by the

ITEGAM - JETIA Vol. 01, No.03. Setembro de 2015. Manaus - Amazonas, Brasil. ISSN 2447-0228 (ONLINE).

http://www.itegam-jetia.org DOI: https://dx.doi.org/10.5935/2447-0228.20150023

public sector respecting the environmental and safety standards which creates the need for lower operating costs and environmental performance contained in increasingly strict standards [5].

Innovation is an inherent feature in the aircraft industry, the needs of businesses fall mainly on lower operating costs and improved environmental performance. The key aspects which concentrate the innovative studies are [6]:

Lower aircraft basic weight to increase load capacity for the same counter-attraction amount and burning fuel.

Improves the aircraft aerodynamics to reduce drag and increase the resulting counter-attraction.

Improves the engine performance to reduce fuel burn per effective counter-attraction unit.

The weight reduction studies have opened new fields in the segment of materials. The order to replace metal components using composites has been intensified in the industry in the past decades. With its high degree of reliability, design flexibility and production, as well as its resistance to corrosion, the composite material has become a unique material in various products and equipment [7] [8].

2. LITERATURE REVIEW

2.1 Aeronautical Aluminum

One of the materials commonly used in aircraft construction, these alloys have characteristics such as high levels of mechanical resistance, low metal density, ease of forming and machining, which makes it ideal for applications in aviation structures.

The main series aircraft aluminum alloys are 2XXX and 7XXX, wherein the first copper alloy is from 1.9 to 6.8% and usually contain additions of manganese, magnesium and zinc [9].

These alloys have lower crack propagation rate, so the fatigue performance is better than the series 7XXX, and is used in the bottom of the wings and fuselage. The alloys 2224, 2324 and 2524 (modified versions 2224) are composed of 99.34% pure aluminum for corrosion resistance.

The figure 1 shows the aluminum application in aeronautical structures.



Figure 1 - Aeronautical aluminum application in an aircraft wing

Each has its own characteristics and the ones commonly applied in the aircrafts are presented by the table 1

Table 1. Aluminum aloys properties.

| ALUMINUM ALLO Alloy Selection Crit | OYS COMPARATIV eria | E TABLE | | | | |
|---------------------------------------|-------------------------|-------------------------|-------------------------|-------------------------|-------------------------|--------------|
| • | 7XXX | | | 2XXX | | 5XXX |
| | ALUMOLD 500 | ALCAST | 7075 T651 | ALUMOLD 350 | 2024 T351 | ALUMOLD 110 |
| Yield Strength | 470-540 MPa | 280 MPa | 260-470 MPa | 330-366 MPa | 290 MPa | 110 MPa |
| Resistance Limits | 510-590 MPa | 310 MPa | 360-540 MPa | 420-465 MPa | 430 MPa | 240 MPa |
| Thermal Conductivity | 153 Wm C | 150 Wm C | 134 Wm C | 130 Wm C | 121 Wm C | 117 Wm C |
| Extension | 1,5% A 10% | 1,5% | 2% a 6% | 4% A 9% | 11% | 9% |
| Elasticity Modulus | 72.000 Mpa | 72.000 Mpa | 72.000 Mpa | 72.4000 Mpa | 73.1000 Mpa | 71.100 MPa |
| Brineli Hardness | 175-185 HB | 135 HB | 104-161 HB | 135-145 HB | 120 HB | 80 HB |
| Machinability | Extraordinary | Excellent | Good | Great | Good | Good |
| Dimensional Stability | Excellent | Extraordinary | Great | Excellent | Good | Excellent |
| Polishability | Excellent | Good | Not Suitable | Good | Not Suitable | Not Suitable |
| Soldability | Possible for Repairs | Excellent |
| Corrosion Resistance | Not Suitable | Excellent |

2.2 Composite Materials in the Aeronautical Industry

The composites adoption for aircraft industry began with the experimental and military aviation and then in the commercial and business aviation. In general it is almost commonplace that the composites are the latest technology for aeronautical use, for bringing together key features to the sector [11]:

Less aluminum alloys relative weight due to higher specific stiffness and specific strength;

The material mechanical properties can be increased toward the larger effort suffered by the part;

Corrosion absence in case of high humidity or high incidence of sea air environments exposure;

Excellent fatigue resistance and dimensional stability. To really take advantage of these properties, it is essential to study these materials and develop projects to analyze its features, otherwise the results may be worse than traditional materials.

Despite the many advantages, the composites have weak points and limits, failure modes are less predictable than metallic materials

A crack aluminum is relatively straightforward and can be detected visually or with non-destructive methods different from carbon fiber composites which does not present cracks and fatigue effects [12].

2.3 Composite Materials Architecture.

Composite materials consist of at least two components (as shown in Figure 2) or two phases, with distinct physical and chemical properties in the composition. Separated component retains its characteristics but when mixed forms different compounds with completely different chemical and mechanical properties

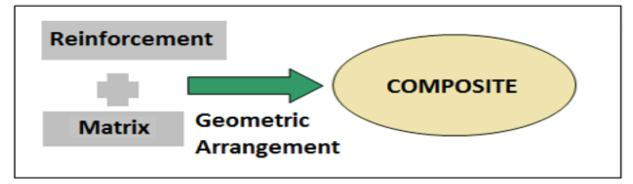


Figure 2 - Composite Material Structure.

Composite materials are commonly produced in Laminated unidirectional fibers (Figure 3, letter a) has laminated layers of fabric, ribbon or filament bundles a particular strength in relation to the longitudinal with extremely small thickness and are stacked to fibers and in the perpendicular direction the resistance form something like a thicker layer. The composites is much lower. can be shaped as three-dimensional solid body [13].

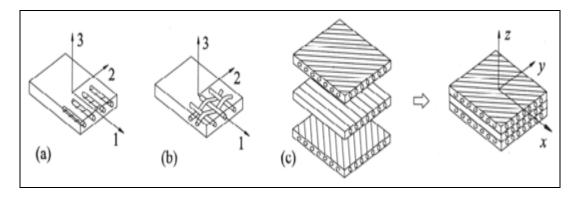


Figure 3 - (a) unidirectional fibers sheet; (b) woven fibers sheet; (c) laminate consisting of several sheets oriented in different directions [13].

2.4 Composite Materials Applied in the Aeronautical Industry.

Carbon fibers, glass fibers and aramid fiber composites are the most widely used in aviation, presenting advantages and also negative factors [12].

(with carbon poor performance not being used in structures requiring strain),

or polyacrylonitrile synthetic (high yield on carbon) fiber known as "PAN"

(from Polymer acrylic nitrile).

The fibers may be manufactured in many specifications: but only the most expensive, rigid and resistant present the properties to use in aeronautical structures [14].

It is a synthetic fiber made from carbonaceous materials that can be natural

2.4.1 Carbon Fibers

The table 2 presents carbon fibers resistance properties

Table 2 – Nominal Properties of the Carbon/Epoxy Composite F 584

| Mechanical Properties | Unidirectional Tapes | Bidirectional Fabric | ASTM Standard |
|----------------------------------------------------------------|-------------------------|-------------------------|------------------|
| Longitudinal Module, E ₁ (Gpa) | 130 | 65 | D 3039 |
| Cross-Section Module, E ₂ (Gpa) | 2 | 65 | D 3039 |
| Shearing Module, G ₁₂ (Gpa) | 6 | 5 | D 4255 |
| Poisson Quotient, V ₁₂ (Gpa) | 0,27 | 0,05 | D 3039 |
| Longitudinal Traction Resistance, X _T (MPa) | 1721 | 680 | D 3039 |
| Transversal Traction Resistance, Y ₁ (MPa) | 43 | 680 | D 3039 |
| Longitudinal Compression Resistance, Xe(MPa) | 703 | 548 | D 3410 |
| Transversal Compression Resistance, Y _e (MPa) | 133 | 548 | D 3410 |
| Plane Cross-Section Resistance, S ₁₂ (MPa) | 88 | 122 | D 4255 |
| Interlaminated Cross-Section Resistance, S ₁₃ (MPa) | 84 | 70 | D 2344 |
| Specific Mass, p (kg/mm ³ x 10 ⁻⁵) | 0,155 | 0,157 | D 3171 |
| Layer Nominal Thickness, t _{nom} (mm) | 0,18 | 0,35 | - |
| Resin Specific Mass (g/cm ³) | 1,22 | 1,22 | - |
| Carbon Fiber Specific Mass (g/cm ³) | 1,77 | 1,77 | - |

Source: [11].

2.4.2 Glass Fiber


Widely used in the aircraft industry since the 60s, the silicon dioxide (SiO2) raw material associated with other oxides, distinguished basically the "E-glass" and the "S-glass" with elastic modulus and different specific strength. The "E" refers to the "electric", as they have

more resistance to electrical conductivity than the fibers "S being more used in aircraft structures. Generally, the glass fibe are less resistant than the carbon fibers with lower elasticit module and are unsuitable for structures requiring stiffness [14]

2.4.3 Aramid Fiber (Kevlar)

One of the most important features is its extreme resistance to shear that is derived from an aromatic polyamide (thermoplastic polymer composed by amide monomers) with similar construction process of the glass fiber. These fibers are lightweight and have a lower tensile strength than carbon fiber, but higher than aluminum [14].

The figure 4 shows the main fibers applied at aeronautical industry.



The required properties of an aircraft component depend on the area where it is installed, the resistance is useful in areas that experience large load as wings, at a moderate load as the nose of the airplane, the stiffness is the main property.

Despite being in use for a long time in military aviation, there was a resistance in the use of carbon fiber in commercial aircraft, mainly due to the difficulty to determine the material fatigue. The figure 5 shows a comparison of mechanical properties of the steel, aluminum and titanium composites, commonly used in the aircraft industry.

2.5 Replacement of the aluminum materials by the composite materials in the aeronautical industry.

Airbus in Europe and the US Boeing aircraft manufacturers are leading the use of composite materials to replace metal alloys [15].

The safety requirement levels in the aviation industry reacher almost 100% because the materials employed that make up the structures should support continued efforts and possess hig strength, fatigue and corrosion values.

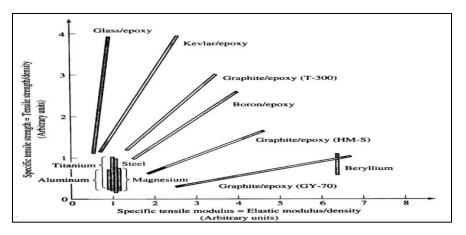


Figure 5 - Composite Material Performance.Source: [23].

As an example of large-scale use of composites, the new composites, the fuselage is made entirely of Carbon Fiber generation Airbus aircraft brings together the latest in Reinforced Plastic (CFRP) reducing fuel consumption and aerodynamics, design and technology. In the A350XWB, improve the maintenance [15]. The figure 6 presents the more than 70% of the structures weight are made of material proportion used at the A350XWB aircraft. composite, titanium and aluminum




Figure 6 - Used Materials in the A350XWB Aircraft. Source: [24] .

The use of composite plastic materials reinforced with CFRP fiber has increased significantly in civil aviation in the last years especially in more

modern aircraft such as the A350 and Boeing 787 Aibus [16]. The figure 7 displays the increasing use of the CFRP in the aviation industry.

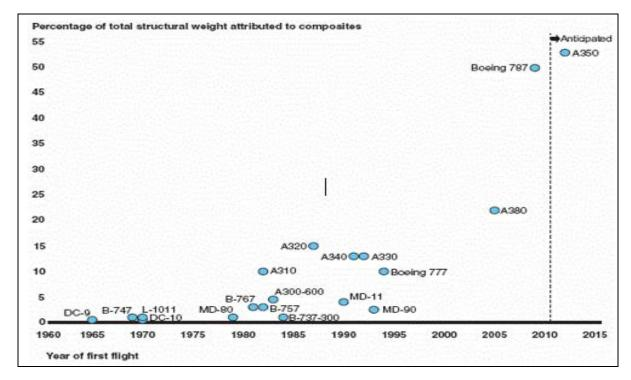


Figure 7 - Aircraft CFRP.Source: [21].

materials is mainly due to less stringent security requirements, composite materials application in the military aviation. larger amount of funds made available by the government for military

In military aviation, the use of more advanced composite researches of smaller pieces [15]. The figure 8 displays the

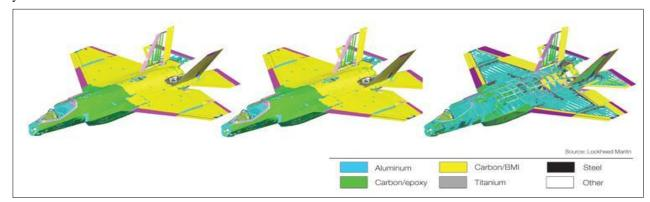


Figure 8 - Composite Material Percentage applied in the Military Aircrafts. Source:[23].

In the figure 9 is possible the compare the structural weights of the composite and aluminum fuselage.



Figure 9 - Simplified structure section for comparative calculation.

To make the comparative analysis of the composite and Aluminum Section Volume Calculation.. aluminum fuselage weights the material volume used in a .6.(0,03).(2-0,03)section with reduced dimentions from the external structure Aluminum Section Weight Calculation and Composite were used. The data used for these calculations are presented Section Weight Calculation: bellow:

| Specific mass of the carbono/epoxy composite | fiber: 1,57 kg/m 3 | Р |
|----------------------------------------------------|-----------------------|----|
| Al 2024 alloy specific mass: 2,78Kg/m ³ | | Р |
| Section length: 6 m | | P= |
| Material Thickness: 0,03 m | | Р |
| Fuselage ray: 1 m | | |
| Aproximated Fuselage Volume: | | Tl |
| $V=\pi.h.r(2R-e)$ | (1) | W |
| Aproximated Fuselage Weight: | | oł |
| P=p.V | (2) | be |
| | | |

V = 3,14 $V = 1,11 \text{ m}^3$

| ^e = 1,11 x 2,78 |
|----------------------------|
| ^e = 1,11 x 1,57 |
| = 3,09 kgf |
| r = 1.74 kgf |

The figure 10 shows the structural comparison between the weights of the two fuselage sections of the study, it was observed that the composite structure has a weight of 56.3% below the aluminum frame.

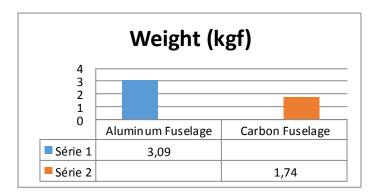


Figure 10 - Comparative analysis of the fuselage structural weights.

Note that for comparison was used only one of the main structural components, this relationship changes when the weight and many other components are included such as: brackets, reinforcement, coating, rivets and etc.

3 Materiais e Métodos

To corroborate the information in this article, we used a documentary, literature and experimental research strategy.

The preparation of this work started with the location of texts from various sources available, without

regard to the analysis. The objective was to obtain information arising from: internet, scientific

articles bases, official texts and aircraft technical manuals, highlighting the filing of documentation and annotation of origin.

At this stage it were selected two aircraft with similar projects for comparison: Super Petrel (figure 11) of Edra Aeronautics and Corsair Mk III Microleve Industry Ltda vendors. The table 4 shows the technical data of the selected aircrafts.

Table 4. Technical bulletin of Corsário and Super Petrel

| Aircraft | Corsário | Super Petrel |
|-------------------|----------------------|-------------------|
| Spread | 10.3 m | 8,9 m |
| Wing Area | 16.49 m ² | 15 m ² |
| Length | 6.8 m | 6,35 m |
| Maximum Weight | 500 Kg | 600 Kg |
| Empty Weight | 345 Kg | 350 Kg |
| Fuel Capacity | 65 lts | 95 lts |
| Seats | 2 | 2 |
| Range | 410 Km | 600 Km |
| Take off Distance | 79 m | 80 m |
| Landing Distance | 67 m | 120 m |
| Maximum Velocity | 160 km/h | 200 km/h |
| Cruise Velocity | 120 Km/h | 180 km/h |
| VelocStall | 48 Km/h | 65 Km/h |
| Roof Service | 10.000 ft | 12.000 ft |
| Power | 100 HP | 100 HP |
| Rising | 800 Fpm | 1000 Fpm |
| Vendor | Microleve | Edra |



Figure 11. Super Petrel (Composite) and Corsário (Aluminum).

Ed. 0003. VOL 001 - ISSN 2447-0228 (online)

The Super Petrel and the Corsario aircraft were supplied with 30 liters of jet fuel departing from Amazonas Flying Club in 30 minutes flights to Ponta Negra beach in Manaus Amazonas in order to collect the data. The table 5 shows the collected data.

| Aircrat | Corsário | Petrel |
|---------------|-----------|-----------|
| Mean Velocity | 122 Km/h | 165 Km/h |
| Take off | 90m | 120 m |
| Landing | 112 m | 140 m |
| Pilot Weight | 90 Kg | 90 Kg |
| Fuel | 30 litros | 30 Litros |

Table 5 - Data collected during the experimental flight

3.2 Collected Material Organization

In the documentary analysis phase we use the organization in a logical structure based on the first applications, the evolution and the current technological state of the use of the material covered, all documents were filed in folders divided chronologically as well as the type of document: articles, manuals , thesis, course completion work, publications and internet. Using qualitative content analysis, we selected the texts from the context of the actual benefits, classifying them into categories that informed the theories exposed in this article. At this stage we made several reading and rereading for the investigation and across the studies the increasing knowledge about various documents have been reclassified in the relevant studies. The flight test data were used

for comparison of improved aircraft primarily on the use of composite material.

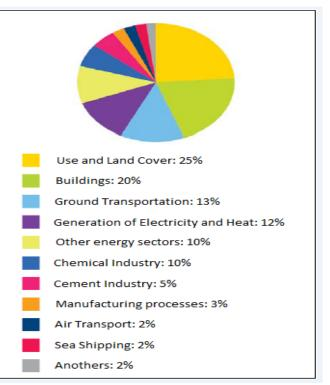
4 Results and Discussion 4.1 Experimental flight results.

In simple analysis, we can notice a higher performance of the Super Petrel aircraft manufactured in composite material, the fastest speed achieved on 20% average is shown in Table 5, together with the possibility of also higher load, suggests a lower cost per km flown, allowing cover larger distances in less flight time.

4.2 Impact of reducing the weight of aircraft on the environment, aviation and global warming.

Air transport is a sector that contributes with low indexes of CO_2 emissions which are around (2%), however according to the Intergovernmental Panel on Climate Change [4] these are more harmful compared to other relatively sources. This is because the waste released by aircraft increase the effects of carbon dioxide due to high altitudes (troposfere lower stratosphere high), falling directly on the concentration of greenhouse phases, intensifying the phenomenon of global warming. For this reason in 2006 has launched up a joint technology action named Clean Sky (Clear),

Sky (Clear), which brings together 86 organizations from 16 countries, 54 companies, 15 research centers and 17 universities, in order to develop emission reduction initiatives of CO_2 by 50% until 2020 [17].



The figure 12 shows the global CO_2 emitions. Source: [25].

The weight of an aircraft is a significant variable in operations, in a flight of long range daily made for example, every pound of unnecessary weight may amount in a consumption of up to 200 liters of aviation kerosene (jet fuel) after one year of operation, over the same period a small sugar sachet would comsume around 15 liters [18] [19]. This sensitivity shows the importance of aircraft weight reduction, with a lower consumption of fuel and reduction of CO_2 emissions.

The fuel consumption of a passenger aircraft may be expressed, according to a study done in [20] by the following equation (3):

$$C = Ce \cdot \frac{P}{n. vm. Fc} \tag{1}$$

$$C = consumed/seat fuel] x [Km]$$

 $C_e = aircraft specific comsume (comsumed Kg per hour)$
 $P = aircraft free weight (Kg)$
 $n = number of seats$

v_m= average flight velocity (*Km/hour*)

 $F_c = load factor$

According to the above equation, a reduction in aircraft free weight induces a proportional reduction in fuel consumption and CO_2 emissions

4.3 Weight reduction impact of the aircraft in infrastructure projects in the airports facilities.

The aircraft passengers capability, cargo and fuel weight, influence the size and the provisions of passenger and cargo facilities, and fuel storage methods, icing chemicals, chemical fire containment, material for track maintenance and etc. The waste from operation of these chemicals can contaminate the soil around exposing humans to hazardous health issues [20]. The heavier the aircraft is the larger is the distance required for takeoff and landing, which impacts the needs of land, access, boundaries escape and neighborhood areas. The weight also influences the type of necessary paving increasing or decreasing construction costs [21]. The figure 13 shows a standard airport runway.

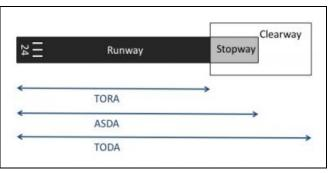


Figure 13 - Airport runway. Source: [26].

Every plane has a classification number expressing the relative effect of the mass of the aircraft on a deck. 1 ACN is the mass of 500kg which is supported by a single wheel with tire pressure of 1.25 MPa (181,25psi). This is just one example of the aircraft weight influence in the airport infrastructure projects.

4.4 Weight reduction impact of aircraft fuel consumption and its operational costs

The price increases of oil derivatives has been the great engine of research to decrease the weight of the aircraft, according to studies conducted by [22], fuel consumption is the second largest component of operating direct costs for airlines, after the costs related to labor. Estimated dry the participation of fuel consumption is in the range of 20% to 40% of total operating costs in direct airlines.

The fuel expense is affected by a series of external factors management of a company, such as congestion at the time of takeoff, slopes release delays, retention time for additional etc.Pesos taxiing an aircraft imposes requirements that need to be taken into account in each section traveled on a plane, becoming umfator essential control to the financial health of umaempresa air, influencing in all areas of costs and operation.

5. Conclution

This article demonstrates the advances and advantages in using the composite materials in the aerospace industry and their influence in everyday life. Using a set of literature and research in the area of materials and aeronautics, sources from the manufacturers, regulatory agencies, government bodies, environmental institutes and an extensive list of articles on similar topics, has clearly established the great importance of the new composite technologies in cargo and passengers way of transportation. The empirical work reviewed the weight reduction in data structures, the efficiency and performance, with direct influence on air transport freight loads values, reflecting the price of products on world markets. The reduction in major airports needs with long runways, reduces pressure on the areas around the aerodrome by doing so the weight is decreased and the fuel consumption is optimized to mitigate impacts on the atmosphere and the soil around the airports. Innovations has enhanced the aircraft characteristics such as: passenger capacity, flight range, quieter aircraft, comfort, safety, greater performance and decreased travel time between airports in the world. In a more futuristic look, the applications expansion of the composites in increasingly complex structures requires a huge effort in research and development work which stimulates the formation of highly skilled human resources to meet the requirements of lighter weight, strength and corrosion in a new range of products from various sectors.

Acknowledgement

This research was supported by the Federal University of Pará (UFPA) in partnership with the, Galileo Technology Institute (ITEGAM) and Amazons aeroclube.

6. REFERENCES

[1] ANAC (2013). Agência Nacional de Aviação Civil. Disponível em: br/>bacesso-em:02">http://www.anac.gov.br/>bacesso-em:02 abr 2014
[2] ATAC. Air Transport Action Group. Disponível em: bacesso-em:17">http://www.atag.org/>bacesso-em:17 jan 2014

[3] **Sindicato Nacional das Empresas Aeroviárias** (SNEA). http://snea.com.br/estudos Acesso em: 10 maio 2014.

[4] IPCC (1999) **Intergovernmental Panel on Climate Change**. Aviation and the Global Atmosphere.Disponível em: www.ipcc.ch/pdf/special-reports/spm/av-en.pdf. Acesso em: 02 abr 2014

[5] CONAMA – **Comisión Nacional Del Medio Ambiente**. Disponível em http://www.conama.cl/portal/1301/channel.html Acesso em: 02 agosto 2014.

[7] HEMAIS, C. A., Polímeros e a Indústria Automobilística. Polímeros: Ciência e Tecnologia, v.13, n.2, p. 107-114, 2003.

[8] SUDDELL, B. C., EVANS, W. J., ISAAC, D. H., CROSKY, A., A survey into the application of natural fibre composites in the automotive industry. Natural PolymersandComposites, 4, 2002, São Paulo. Anais...São Paulo, 2002. p. 455-460.

[9] Associação Brasileira do Alumínio. 2014.

http://www.abal.org.br/aluminio/caracteristicas-quimicase-fisicas/ligas/ligas-de-aluminio-trabalhaveis/2014.

[10] Schmolz Bickenbach do Brasil Ind. e Com. Aço, Ltda. http://www.schmolz-bickenbach.com.br/produtos/ligas-dealuminio/

[11] Polímeros: Ciência e Tecnologia, vol 10, nº 2, 2000.

[12] Baker, Alan; Dutton, Stuart; Kelly, Donald. Composite Materials for Aircraft Structures.Second Edition. AIAA Education Series. Reston, Virginia, 2004

[13] MENDONCA, P.T.R. Materiais Compostos e Estruturas Sanduíche: Projeto e Análise, Editora Manole, 1 ed., Barueri 2005.

[14] ZANATTA, Rodrigo; MATERIAIS compósitos na Disponível aviação. em: http://www.aviacao.org/especiais/materiais-compositos Acesso em: 02 jun 2014

[15] EADS - European Aeronautic Defence and Space. Disponível em http://airbusdefanceandspace.com/

[16] EHINGER, C; HOFFMANN, A; REIF, W; REINHART, G; STRASSER, G. Automated cutting and handling of carbon fiber fabrics in aerospace industries. 6th IEEE International Conference on Automation Science and Engineering, CASE 2010, p.861-866, Toronto, Canada, August 2010.

[17] Clean Sky (2009) About Clean Sky. Disponível em: www.cleansky.eu/index.php?arbo id=35.

[18] Boeing, 2003, www.boeing.com.

[19] KLOTZEL, E., 2003, Avião mais leve é meio caminho andado, www.icarobrasil.com.br

[20] GREENE, D. L., 1995, "Commercial air transport

[6] OCDE. Science, Technology and Industrial Outlook, [21] FAA Aerospace Forecasts 2011-2031. Disponível em: http://www.faa.gov/about/office_org/headquarters_offices/apl/aviation _forecasts/aerospace_forecasts/2011-2031/

> [22] IATA (2008) International Air Transport Association -Building Greener Future. 3ª edição, Suíça.

> [23] Composites World. http://www.compositesworld.com/articles/resins-for-the-hot-zonepart-ii-bmis-ces-benzoxazines-and-phthalonitriles

> [24] Wordpress. Mudabahaya http://mudabahaya.wordpress.com/2014/03/05/airbus-a350-xwbcertification-program/

[25] International Maritime Organization. http://www.imo.org/

[26] Skybrary Aero.http://www.skybrary.aero/index.php/Main_Page.

[27] Skone, Timothy J., and Kristin Gerdes. "Development of Baseline Data and Analysis of Life Cycle Greenhouse Gas Emissions of Petroleum-Based Fuels."US Department of Energy, National Energy Technology Laboratory, Office of Systems, Analysis and Planning.November 26, 2008. http://www.netl.doe.gov/energyanalyses/pubs/NETL%20LCA%20Petroleum-

Based%20Fuels%20Nov%202008.pdf.